

# UNIVERSITY of DUBUQUE





# John and Alice Butler Hall

# **Technical Information**

### HERITAGE CENTER STAFF

Victoria Molle Co-Director of Heritage Center / Audience Services

Office – 563-589-3432 E-Mail: VMolle@dbq.edu

Randy Schultz Co-Director of Heritage Center / Production

Office - 563-589-3580 Cell - 262-224-2975

E-Mail: RSchultz@dbq.edu

Connor Manning Technical Director

Office - 563-589-3324 Cell - 563-564-2214

E-Mail: CManning@dbq.edu

Noah Bullock Coordinator of Bisignano Art Gallery / Social Media / Promotions

Office – 563-589-3648 E-Mail: nbullock@dbq.edu

### **LOCATION**

University address: 2000 University Ave.

Dubuque, IA 52001

Heritage Center address: 2255 Bennett St.

Dubuque, IA 52001

# **BUILDING ACCESS / LOADING DOCK**

Building Main Entrance is located off of Bennett Street.

Loading dock / stage door are on the West side of the building off of McCormick Street.

For GPS directions to loading dock use address of house across the street – 877 McCormick Street

The loading dock leveler is adjustable from 3 feet to 5 feet.

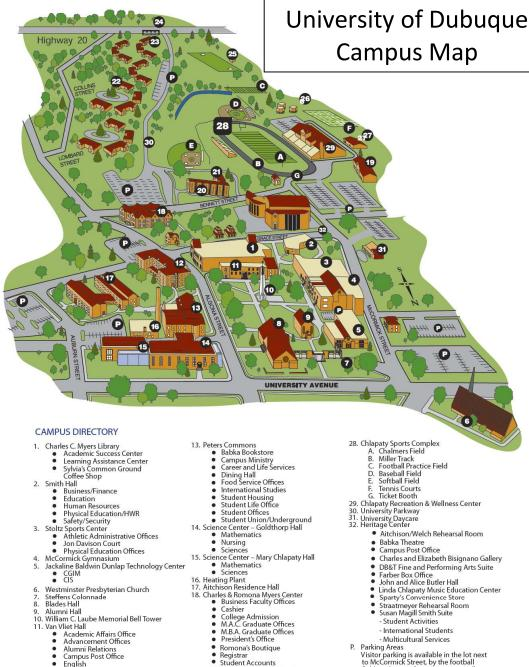
10' x 10' Garage Door

Shore Power - 50 Amp NEMA 14-50R

Typically, vehicles are not allowed to remain in the loading dock area once unloaded, there is parking available in University lots or on street parking if necessary.







- Suries anop

  2. Smith Hall

  Business/Finance

  Education

  Human Resources

  Physical Education/HWR

  Safety/Security

  3. Stoltz Sports Center

  Athletic Administrative Offices

  Jon Davison Court

  Physical Education Offices

  4. McCormick Gymnasium

  5. Jackaline Baldwin Dunlap Technology Center

  CGIM

  CIS

  6. Westminster Presbyterian Church
- CIS\*

  Westminster Presbyterian Church

  Steffens Colonnade

  Blades Hall

  Milliam C. Laube Memorial Bell Tower

  Van Villet Hall

  Academic Affairs Office

  Advancement Offices

  Alumni Relations

  Campus Post Office

  English

  History

  Political Science

  Print Room/Mailroom

  Speech Communication

  UD for Kids

  Severance Hall

- Up for Kids

  12. Severance Hall
  Aviation
  Philosophy
  Psychology
  Religion
  Seminary Admission
  Seminary Dean's Office
  Seminary Faculty and Staff Offices
  Sociology/Criminal Justice

- Registrar
   Student Accounts
   Student Financial Planning
   Wendt Center
   University Relations

  19. Mercer Birmingham Building 19. Mercer Birmingham Building
  (ROTC and Athletic Coaches' Offices)
  20. Cassat Residence Hall
  21. Donnell Residence Hall
  22. Seminary Village
  23. University Park Village
  24. Conlon Colonnade
  25. Oyen Soccer Field and Press Box
  26. Potterveld Apartments
  27. Maintenance/Custodial Offices

- 9. Chlapaty Recreation & Wellness Center 30. University Parkway 31. University Daycare 32. Heritage Center
- - eritage Cenfer

    Aitchison/Welch Rehearsal Room

    Babka Theatre

    Campus Post Office

    Charles and Elizabeth Bisignano Gallery

    DB&T Fine and Performing Arts Suite

    Farber Box Office

    John and Alice Butler Hall

    Linda Chlapaty Music Education Center

    Sparty's Convenience Store

    Straatmeyer Rehearsal Room

    Susan Magill Smith Suite

     Student Activities

  - Student Activities - International Students
- International Students
   Multicultural Services
  P. Parking Areas
  Visitor parking is available in the lot next
  to McCormick Street, by the football
  field, and across from Severance Hall.
  Before parking in these areas, visitors
  must obtain a parking permit from the
  Security Office.

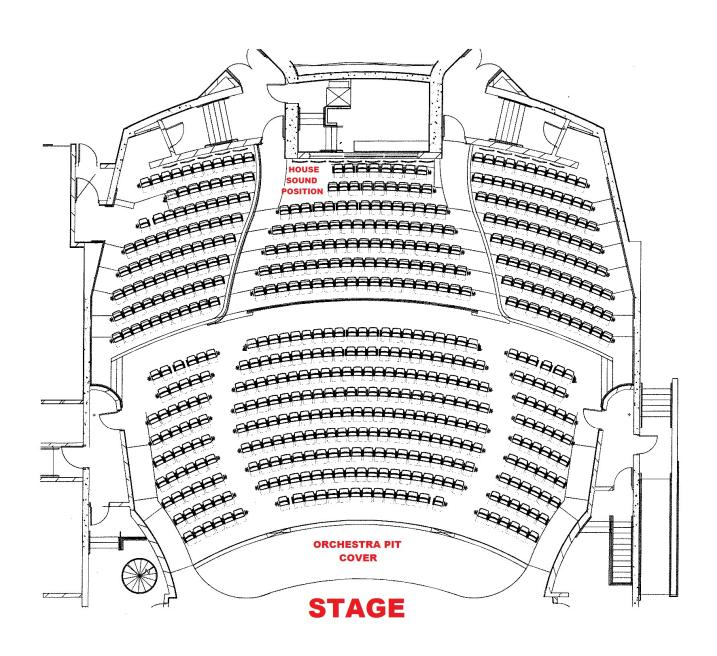
# **SEATING**

# Pit

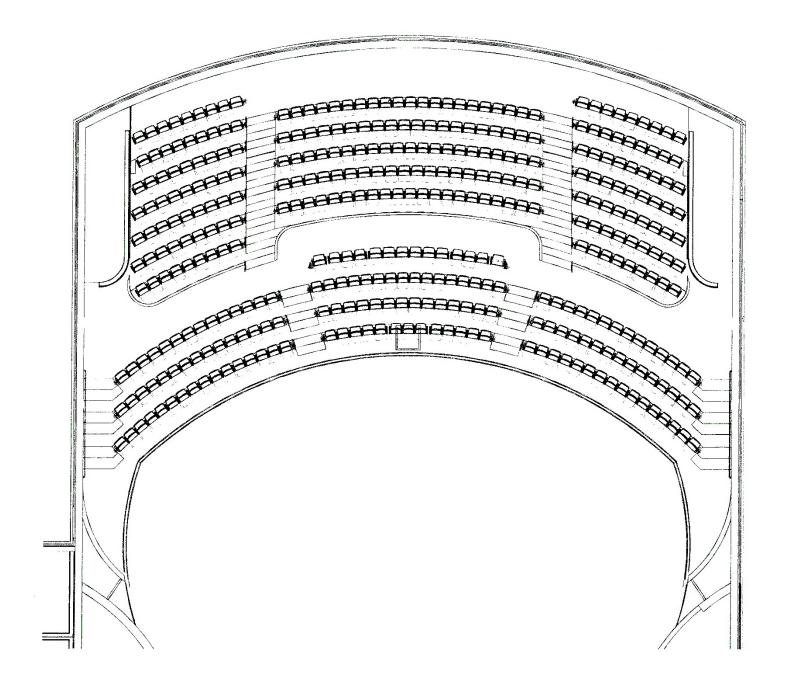
Section 100 - ~50 free standing chairs

| Main level                               |   |  |
|--|---|--|
| Section 101 – 53 Seats                   | (1 seat is removable for ADA seating)   |  |
|  | (1 seat is ADA accessible)              |  |
| Section 102 – 191 Seats                  | (3 seats are removable for tech table   |  |
|  | (3 seats are removable for ADA seating) |  |
|  | (2 seats are ADA accessible)            |  |
| Section 103 - 53 Seats                   | (1 seat is removable for ADA seating)   |  |
| Vineyard House Left                      |   |  |
| Section 104 - 89 Seats                   |   |  |
|  |   |  |
| Mezzanine                                |   |  |
| Section 105 - 112 Seats                  |   |  |
| Vineyard House Right                     |   |  |
| Section 106 – 84 Seats                   | (1 seat is ADA accessible)              |  |
|  | (1 seat is removable for ADA seating)   |  |
|  |   |  |
| Balcony                                  |   |  |
| Section 201 - 45 Seats                   |   |  |
| Section 202 - 57 Seats                   | (6 seats are removable for ADA seating) |  |
|  | (2 seats are ADA accessible)            |  |
| Section 203 - 45 Seats                   |   |  |
| 13 3 5 6 6 6 6 6 6 6 6 6 6 6 6 6 6 6 6 6 |   |  |
| Section 204 - 63 Seats                   |   |  |
| Section 205 - 103 Seats                  |   |  |
| Section 206 - 63 Seats                   |   |  |
|  |   |  |

# **MAIN FLOOR**



### **BALCONY**



#### **STAGE DIMENSIONS**

| Dimension                                    | Distance Imperial |
|--|-------------------|
| Proscenium Width                             | 52'-0"            |
| Proscenium Height                            | 27'-11"           |
| Plaster Line to US Wall                      | 39'-8"            |
| Stage Width (SL Wall to Fly Rail)            | 89'-11"           |
| Pit Line @ Onstage edge to US wall           | 49'-0"            |
| Pit Line @ Downstage edge to US wall         | 60'-11"           |
| Stage Deck to Grid                           | 71'-1"            |
| Deck to pin Rail SL                          | 27'-8"            |
| Deck to Pin Rail SR                          | 27'-8"            |
| Pin Rail to Pin Rail                         | 70'-9"            |
| Height of stage from main floor              | 3'-0"             |
| Distance from Proscenium to last row balcony | 98'-0"            |

### **RIGGING**

#### **Electrics**

The First Electric is on a motorized lineset

The 2nd, 3rd, and 4th are double purchase linesets

There are 4 grid drop boxes, 2 SL 2 SR with 4 Circuits each that can be added to any lineset

#### **Orchestra Shell**

3 Orchestra clouds are on motorized linesets, ETC Source Four Pars in each ceiling (575w)

#### General

All general purpose linesets are single purchase

### **Spot rigging load limits**

Rigging Loft Beams - 300 pounds per linear foot

Rigging Head Block Beams - 2500 pounds per linear foot

Gridiron Surface – Will be addressed on an event by event basis, bridle rigging required in most cases.

Pin Rail Pipe - 500 pounds per linear foot in an upward direction.

Front of House Rigging Beam - 1000 pounds per linear foot.

All fixed lighting positions (box booms, black box outriggers, ante-pros, balcony rails) - 25 pounds per linear foot.

#### **Notes**

- Walkable Grid over the fly tower
- Catwalk access to the 4 FOH positions, Box Booms, and follow spot booth
- Pin rail SR and SL for spot rigging accessible from the 3<sup>rd</sup> floor
- Fly operation is located at the stage level on the Stage Right side

### **STAGE FLOOR**

The stage floor is rubber sleeper sprung covered with Masonite topped plywood painted satin black. The curved orchestra pit filler platforms manufactured by Staging Concepts, also topped with Masonite topped plywood painted black. Penetrations are not allowed in any locations.

### **SOFT GOODS**

| Drape               | Quantity | Material           | Color  | Finished Size<br>Wide x Tall | Fullness | Top Finish  | Bottom Finish  |
|---------------------|----------|--------------------|--------|------------------------------|----------|---|----------------|
| Main<br>Curtain     | 2 pcs    | "Majestic" 25oz    | Copper | 34'-6" x 35'-6"              | 100%     | Webbing, grommets<br>& snap hooks; 12" on<br>center | Pocket & chain |
| Main Border         | 1        | "Majestic" 25oz    | Copper | 69'-0" x 14'-0"              | 50%      | Webbing, grommets<br>& ties; 12" on center          | Pocket & chain |
| Legs                | 8        | Plateau IFR Velour | Black  | 12'-0" x 30'-6"              | Flat     | Webbing, grommets<br>& ties; 12" on center          | Pocket & chain |
| Borders             | 4        | Plateau IFR Velour | Black  | 69'-0" x 12'-0"              | Flat     | Webbing, grommets<br>& ties; 12" on center          | Pocket & chain |
| Full Stage<br>Black | 1        | Plateau IFR Velour | Black  | 69'-0" x 35' 6"              | Flat     | Webbing, grommets<br>& ties; 12" on center          | Pocket & chain |
| Cyclorama           | 1        | Muslin / Seamless  | White  | 69'-0" x 35' 6"              | Flat     | Webbing, grommets<br>& ties; 12" on center          | Pipe Pocket    |
| Scrim               | 1        | Sharktooth         | Black  | 60'-0" x 35' 9"              | Flat     | Webbing, grommets<br>& ties; 12" on center          | Pipe Pocket    |

### **PROJECTION**

| Drape  | Quantity | Material         | Color | Finished Size           | Mounting         | Portable       |
|--------|----------|------------------|-------|-------------------------|------------------|----------------|
|        |          |                  |       |                         |                  |                |
| Screen | 1        | Front Projection | White | 22'-0"wide x 13-9"tall  | Line Set Only    | Yes (Line Set) |
| Screen | 1        | Front Projection | White | 14'-0"wide x 8'-0" tall | Line Set or Legs | Yes            |

### **PROJECTION EQUIPMENT**

- 1 Christie D12WU-H Projector Mounted in Balcony Face. 12,000 Lumens
- 2 Crestron DM-TX-401-C Transmitter
- 1 Crestron TSW-1060 Touch Screen
- 1 Crestron SMPS3-4K-150 Presentation Switcher/Scaler

### **HOUSE ACOUSTIC TREATMENTS**

The house has concrete walls with wooden and sheetrock sound baffles.

Adjustable acoustical curtains Located in multiple places in the house.

House acoustic ceilings are not adjustable.

### **ORCHESTRA SHELL**

Orchestra Shell comprised of 8 towers and 3 clouds.

There are 3 preset positions for the orchestra shell depending on the size of performance

The acoustical cloud panels can be opened or closed, but not removed.

The acoustical cloud panels include lighting – ETC Source Four Pars, Wide, 575w

See drawings at the end of the document.

### **ORCHESTRA PIT**

835 Square Feet

Pit Cover

8'-4" From orchestra pit floor to stage floor


Wood floor, sprung, matching the stage floor

Elevator and stair access to orchestra pit

# **LINESET SCHEDULE**

|         |            |                    |              | Distance     |        |        |          |          |         |         |        |           |
|---------|------------|--------------------|--------------|--------------|--------|--------|----------|----------|---------|---------|--------|-----------|
|         |            |                    |              | from Plaster | Batten | Batten |          | Purchase |         | Out/Max |        |           |
| Lineset | Suspension | House Rep Purpose  | Show Purpose | Line         | Length | Туре   | Capacity | Line     | In Trim | Trim    | Weight | Notes     |
| 39'-8"  |            | <del></del>        |              | -            |        | -      |          |          | -       |         | -      |           |
| FC      | Manual     | Fire Curtain       |              |              |        |        |          |          |         |         |        |           |
| 1       | Manual     | Main Border        |              | 2'-5"        | 71'-0" | Single | 1500     | Single   |         |         |        |           |
| 2       | Manual     | Main Curtain       |              | 3'-2"        | 71'-0" | Single | 1500     | Single   |         |         |        |           |
| 3       | Manual     | General Purpose    |              | 3'-11"       | 71'-0" | Single | 1500     | Single   |         |         |        |           |
| 4       | Motorized  | 1st Electric       |              | 5'-5"        | 69'-0" | Double | 2000     | Motor    |         |         |        |           |
| 5       | Manual     | General Purpose    |              | 6'-11"       | 71'-0" | Single | 1500     | Single   |         |         |        |           |
| 6       | Manual     | General Purpose    |              | 7'-8"        | 71'-0" | Single | 1500     | Single   |         |         |        |           |
| 7       | Motorized  | Orchestra Cloud #1 |              | 8'-5"        | 71'-0" | Truss  | 4000     | Motor    |         |         |        | Permanent |
| 8       | Manual     | General Purpose    |              | 9'-11"       | 71'-0" | Single | 1500     | Single   |         |         |        |           |
| 9       | Manual     | General Purpose    |              | 10'-8"       | 71'-0" | Single | 1500     | Single   |         |         |        |           |
| 10      | Manual     | 2nd Electric       |              | 12'-2"       | 69'-0" | Double | 2000     | Double   |         |         |        |           |
| 11      | Manual     | General Purpose    |              | 13'-5"       | 72'-0" | Single | 1500     | Single   |         |         |        |           |
| 12      | Manual     | General Purpose    |              | 14'-2"       | 72'-0" | Single | 1500     | Single   |         |         |        |           |
| 13      | Manual     | General Purpose    |              | 14'-11"      | 72'-0" | Single | 1500     | Single   |         |         |        |           |
| 14      | Manual     | General Purpose    |              | 16'-10"      | 72'-0" | Single | 1500     | Single   |         |         |        |           |
| 15      | Manual     | General Purpose    |              | 17'-6"       | 72'-0" | Single | 1500     | Single   |         |         |        |           |
| 16      | Manual     | General Purpose    |              | 18'-1"       | 72'-0" | Single | 1500     | Single   |         |         |        |           |
| 17      | Manual     | General Purpose    |              | 18'-7"       | 72'-0" | Single | 1500     | Single   |         |         |        |           |
| 18      | Motorized  | Orchestra Cloud #2 |              | 20'-5"       | 71'-0" | Truss  | 4000     | Motor    |         |         |        | Permanent |
| 19      | Manual     | General Purpose    |              | 21'-11"      | 71'-0" | Single | 1500     | Single   |         |         |        |           |
| 20      | Manual     | General Purpose    |              | 22'-8"       | 71'-0" | Single | 1500     | Single   |         |         |        |           |
| 21      | Manual     | 3rd Electric       |              | 24'-2"       | 71'-0" | Double | 2000     | Double   |         |         |        |           |
| 22      | Manual     | General Purpose    |              | 25'-4"       | 72'-0" | Single | 1500     | Single   |         |         |        |           |
| 23      | Manual     | General Purpose    |              | 26'-0"       | 72'-0" | Single | 1500     | Single   |         |         |        |           |
| 24      | Manual     | General Purpose    |              | 27'-2"       | 72'-0" | Single | 1500     | Single   |         |         |        |           |
| 25      | Manual     | General Purpose    |              | 27'-10"      | 72'-0" | Single | 1500     | Single   |         |         |        |           |
| 26      | Manual     | General Purpose    |              | 28'-6"       | 72'-0" | Single | 1500     | Single   |         |         |        |           |
| 27      | Manual     | General Purpose    |              | 29'-5"       | 71'-0" | Single | 1500     | Single   |         |         |        |           |
| 28      | Manual     | General Purpose    |              | 30'-2"       | 71'-0" | Single | 1500     | Single   |         |         |        |           |
| 29      |            | Future Location    |              |              |        |        |          |          |         |         |        |           |
| 30      | Motorized  | Orchestra Cloud #3 |              | 32'-5"       | 66'-0" | Truss  | 4000     | Motor    |         |         |        | Permanent |
| 31      | Manual     | 4th Electric       |              | 33'-11"      | 66'-0" | Double | 2000     | Double   |         |         |        |           |
| 32      |            | Future Location    |              |              |        |        |          |          |         |         |        |           |
| 33      |            | Future Location    |              |              |        |        |          |          |         |         |        |           |
| 34      | Manual     | General Purpose    |              | 36'-5"       | 66'-0" | Single | 1500     | Single   |         |         |        |           |
| 35      | Manual     | General Purpose    |              | 37'-8"       | 66'-0" | Single | 1500     | Single   |         |         |        |           |
| 36      | Manual     | Cyclorama          |              | 38'-5"       | 66'-0" | Single | 1500     | Single   |         |         |        |           |

### **LINESETS**



### **ELECTRICAL**

### **Company Switches**

| Location      | tion Description Rating |                                 | Output                                |
|---------------|-------------------------|---------------------------------|---------------------------------------|
|               |                         |                                 |                                       |
| Up Stage Left | LEX - Power Gate        | 100 Amp, 3 Phase, 208Y/120 VAC  | 16 series Cam-type receptacle and lug |
| Up Stage Left | LEX - Power Gate        | 200 Amp, 3 Phase, 208Y/120 VAC  | 16 series Cam-type receptacle and lug |
| Up Stage Left | LEX - Power Gate        | 400 Amp, 3 Phase, 208Y/120 VAC  | 16 series Cam-type receptacle and lug |
| Catwalk       | LEX - Power Gate        | 200 Amp, 3 Phase, 208Y/120 VAC  | 16 series Cam-type receptacle and lug |
|               |                         |                                 |                                       |
| 1             | Lex Power Pagoda        | 100 Amp                         | (15) 5-20 Duplex Recipticles          |
| 3             | Lex 5-Wire #2           | 100 Amp – 50' with Camlock Ends |                                       |

### **LIGHTING**

### **Dimming and control**

The lighting control system is an ETC Gio\*\*\* or ETC Ion w/2 x 20 fader wing\*\*\*

4 - ETC Sensor 3 dimmer racks.

ETC Paradigm Architectural/House Lighting System

IPads for Remote Focus Unit

6 - Net3 ACN Gateways

### **House Lighting**

Full house light control can be accessed by the console or remote panels. Limited house lighting control can be accessed by button panels located by the entrances. These can be locked out during performances.

### **Work Lighting**

Work lighting can be accessed through the stage managers rack, console or remote panels.

#### Instruments\*\*\*

# Follow Spot

133 ETC Source 4 ERS Bodies, 750w

2 – Lycian 1275, 1200w

20 – 50° Lens Tube

41 - 36° Lens Tube

40 - 26° Lens Tube

20 - 19° Lens Tube

14 - 14° Lens Tube

20 - 10° Lens Tube

99 - ETC Source 4 PAR, 750w (4 lenses available)

6 - Altman 3 Cell Cyc Lights

15 - Chauvet Rogue RX2 Wash

\*\*\* Items shared between Butler Hall and Babka Theater

### Miscellaneous Accessories\*\*\*

36 - "B" size Gobo holders (Source Four)

27 - "A" size Gobo holders (Source Four)

4 – "B" size Glass Gobo holders (Source Four)

16 - Female Edison to Male Stage Pin

6 - Male Edison to Female Stage Pin

22 - Two-Fers - Stage Pin

Multiple lengths of Cable – Stage Pin

8 – 13' Booms (Side Arms available)

11 - Top Hats 6.25"

8 - Top Hats 7.5"

8 – Iris Units for Source Four Ellipsoidals

6 - Color Extenders 7.5"

3 - Barn Doors for ETC PAR

# **Electrical Distribution/Lighting Positions**

| Location                 | Dimme    | r Circuits | Switch   | ed 120v    | Sw  | Switched 208v |  |
|--------------------------|----------|------------|----------|------------|-----|---------------|--|
| Location                 | Quantity | Circuits   | Quantity | Circuits   | Qty | Circuits      |  |
|                          |          | ·          |          | ·          |     | All L6-20P    |  |
| Balcony Rail             | 14       | 197 – 210  |          |            | 2   | 551 – 552     |  |
| FOH 1                    | 3        | 295 – 297  |          |            |     |               |  |
| FOH 2                    | 24       | 241 - 264  |          |            | 4   | 561 - 564     |  |
| FOH 3                    | 22       | 265 – 286  |          |            | 2   | 565 – 566     |  |
| FOH 4 SL                 | 4        | 287 – 290  |          |            | 1   | 567*          |  |
| FOH 4 SR                 | 4        | 291 – 294  |          |            | 1   | 568*          |  |
| Box Boom SL              | 9        | 223 – 231  | 1        | 528        | 1   | 527           |  |
| Box Boom SR              | 9        | 232 - 240  | 1        | 560        | 1   | 559           |  |
| Anti Pro SL              | 6        | 211 – 216  | 1        | 554        | 1   | 553           |  |
| Anti Pro SL              | 6        | 217 – 222  | 1        | 556        | 1   | 555           |  |
| 1 <sup>st</sup> Electric | 38       | 31 – 68    | 2        | 524T, 526T | 2   | 523, 525      |  |
| 2 <sup>nd</sup> Electric | 34       | 69 – 102   | 2        | 528T, 530T | 2   | 527, 529      |  |
| 3 <sup>rd</sup> Electric | 34       | 103 – 136  | 2        | 532T, 534T | 2   | 531, 533      |  |
| 4 <sup>th</sup> Electric | 38       | 137 – 174  |          |            | 4   | 535 - 537     |  |
| SL Deck Level Proscenium | 4        | 1 - 4      |          |            | 1   | 513           |  |
| SR Deck Level Proscenium | 4        | 5 - 8      |          |            | 1   | 514           |  |
| USL Deck Level           | 3        | 9 - 11     | 1        | 516        | 1   | 515           |  |
| USC Deck Level           | 4        | 12 - 15    | 1        | 518        | 1   | 517           |  |
| USR Deck Level           | 3        | 16 - 18    | 1        | 520        | 1   | 519           |  |
| Grid Drop Box USL        | 4        | 179 - 182  | 1        | 542        | 1   | 541           |  |
| Grid Drop Box DSL        | 4        | 175 - 178  | 1        | 540        | 1   | 539           |  |
| Grid Drop Box USR        | 4        | 187 - 190  | 1        | 546        | 1   | 545           |  |
| Grid Drop Box DSR        | 4        | 183 - 186  | 1        | 544        | 1   | 543           |  |
| Orchestra Pit            | 6        | 191 - 196  |          |            | 1   | 538*          |  |
| Orchestra Cloud #1       | 11       | 298 - 308  |          |            |     |               |  |
| Orchestra Cloud #2       | 10       | 309 - 318  |          |            |     |               |  |
| Orchestra Cloud #3       | 9        | 319 - 327  |          |            |     |               |  |
| SL Pin Rail              | 6        | 19 - 24    |          |            | 1   | 521*          |  |
| SR Pin Rail              | 6        | 25 - 30    |          |            | 1   | 522*          |  |

<sup>\*</sup> Doubled

T = L5-20P Twistlock Plug

All Switched 208v are L6-20P Twistlock Plugs

# **Electrical Distribution - ETC Connector Strips**

All circuits are 120VAC, 20A or 208Y/120VAC 20A
Dimmable 120v = Stage Pin connectors
Switched 120v = Edison, NEMA 5-15 straight and L5-20P Twistlock
Switched 208v= L6-20P Twistlock Connectors

# **AUDIO**

# **Front of House**

| Location of Equipment | Manufacturer  | Model      | Description        | Inventory | Notes |
|-----------------------|---------------|------------|--------------------|-----------|-------|
|                       | -             | •          | -                  |           |       |
| FOH                   |               |            |                    |           |       |
|                       | Allen & Heath | iLive T112 | Mixer              | 1         |       |
|                       | Allen & Heath | iDR-32     | Remote DSP Engine  | 1         |       |
|                       | Allen & Heath | PL-10      | Remote Fader Plate | 2         |       |

# Front of House PA, Power, & Speaker Processing

| Type of Equipment | Manufacturer | Model     | Notes                             | Main Hall<br>Inventory |
|-------------------|--------------|-----------|-----------------------------------|------------------------|
|                   | _            | -         |                                   |                        |
| Speakers          |              |           |                                   |                        |
|                   | EAW          | AX396     | L/C/R - bottom tier – Fixed Array | 3                      |
|                   | EAW          | AX364     | L/R - top tier – Fixed Array      | 2                      |
|                   | EAW          | AX122     | Subwoofers – Fixed Array          | 2                      |
|                   | EAW          | JF60z     | Front Fill - Portable             | 8                      |
|                   | EV           | ELX118P   | Powered Subwoofer - Portable      | 2                      |
| Amplifiers        |              |           |                                   |                        |
|                   | Crown        | DCI4-1250 | 4 output (Mains)                  | 1                      |
|                   | QSC          | CMX2000V  | Center and Front Fills            | 1                      |

# Monitor System - 8 Total Mixes Available

| Type of<br>Equipment | Manufacturer | Model    | Notes                       | Main Hall<br>Inventory |  |  |  |  |
|----------------------|--------------|----------|-----------------------------|------------------------|--|--|--|--|
|                      | -            |          |                             |                        |  |  |  |  |
| Amplifiers           | Amplifiers   |          |                             |                        |  |  |  |  |
| Permanent            | QSC          | CMX8000V | 2 Amps with 2 Channels Each | 4 Mixes                |  |  |  |  |
| Portable***          | QSC          | RMX2450  | 2 Amps with 2 Channels Each | 4 Mixes                |  |  |  |  |
| Stage Monitor        | `S***        |          |                             |                        |  |  |  |  |
|                      | EAW          | VRM12    | 12" Monitor                 | 4                      |  |  |  |  |
|                      | Yamaha       | CM15V    | 15" Monitor                 | 6                      |  |  |  |  |
|                      | Yamaha       | CM12V    | 12" Monitor                 | 2                      |  |  |  |  |

<sup>\*\*\*</sup>Items shared between Butler Hall and Babka Theater

# Microphone/DI/Misc. \*\*\*

| Qty | Manufacturer   | Model                 | Notes                    |
|-----|----------------|-----------------------|--------------------------|
| 9   | Shure          | ULXD4-H50 534-538 MHz | Wireless Receiver        |
| 9   | Shure          | ULXD1                 | Body Pack Transmitter    |
| 9   | Shure          | ULXD2/58              | Hand Held Transmitter    |
| 3   | Shure          | ULXP4-G3 470-506 MHz  | Wireless Receiver        |
| 3   | Shure          | ULX                   | Body Pack Transmitter    |
| 3   | Shure          | ULX2/58               | Hand Held Transmitter    |
| 9   | Shure          | WL184                 | Lavaliere Mic            |
| 6   | Countryman     | E6                    | Headset Mic              |
| 4   | Countryman     | В3                    | Headset Mic              |
| 8   | Shure          | WCB6                  | Micro-Lavalier Mic       |
| 1   | Shure          | WB98H/C               | Instrument Clip on, TA4F |
| 1   | Shure          | WBH54T                | Headworn Mic, TA4F       |
| 4   | Shure          | WA302                 | Instrument Cable, TA4F   |
| 8   | Shure          | SM58                  |                          |
| 1   | Shure          | Beta 58A              |                          |
| 7   | Shure          | SM57                  |                          |
| 1   | Shure          | 87C (Capsule Only)    |                          |
| 2   | Shure          | Beta 57A              |                          |
| 6   | Shure          | SM81                  | Cardioid Condenser       |
| 1   | Shure          | Beta 52A              | Kick Drum Mic            |
| 2   | Shure          | Beta 91A              | Condenser Mic            |
| 7   | Sennheiser     | E604                  | Drum Mics                |
| 1   | Shure          | PGA 98H               | Instrument Mic           |
| 3   | Audio Technica | Pro 37                | Cardioid Condenser       |
| 3   | Audix          | M1255B                | Condenser – Choir Mic    |
| 7   | Audio Technica | Pro 45                | Condenser – Choir Mic    |
| 3   | Countryman     | Isomax 2-H            | Hypercardiod Hanging Mic |
| 1   | Rode           | NT4                   |                          |
| 2   | Rode           | NT1                   |                          |
| 4   | AudioTechnica  | AT8035                | Shotgun Mic              |
| 6   | Crown          | PCC 160               | Floor Mic                |
| 2   | Whirlwind      | PCDI                  | Stereo DI - Passive      |
| 6   | Whirlwind      | Director              | DI Box – Passive         |
| 1   | Whirlwind      | Director 2            | Dual DI box - Passive    |
| 4   | Radial         | PROD2                 | Stereo DI -Passive       |
| 1   | Behringer      | Ultra DI              | DI Box - Active          |
| 1   | ProCo          | AV1A                  | AV DI Box - Passive      |

# Snakes / Cables\*\*\*

| Manufacturer | Model                     | Notes   | Inventory |
|--------------|---------------------------|---|-----------|
| nakes***     |                           |   |           |
| Whirlwind    | Split Snake               | 48 Channels w/10 Returns  | 1         |
| Whirlwind    | Mini 12 – 50'             | 12 Sends – XLRF (Box) to Fan XLRM                                     | 1         |
| Whirlwind    | Mini 6 – 50'              | 6 Sends – XLRF (Box) to Fan XLRM                                      | 2         |
| Whirlwind    | 16 Channel Box -100'      | 16 Sends – XLRF (Box) to Fan XLRM                                     | 1         |
| ProCo        | Stagemaster – 100'        | 16 Sends – XLRF (Box) to Fan XLRM<br>4 Returns – XLRM (Box) to Fan ¼" | 2         |
| Multiple     | 5'-0" XLRF - XLRM         | Mic Cable   | 5         |
| Multiple     | 10'-0" XLRF - XLRM        | Mic Cable   | 12        |
| Multiple     | 15'-0" XLRF - XLRM        | Mic Cable   | 17        |
| Multiple     | 25'-0" XLRF - XLRM        | Mic Cable   | 19        |
| Multiple     | 50'-0" XLRF - XLRM        | Mic Cable   | 29        |
| Multiple     | 100'-0" XLRF - XLRM       | Mic Cable   | 2         |
| Multiple     | 10'- 0" Speakon - Speakon | Monitor Cable   | 4         |
| Multiple     | 15' 0" Speakon - Speakon  | Monitor Cable   | 8         |
| Multiple     | 25'- 0" Speakon - Speakon | Monitor Cable   | 8         |
| Multiple     | 50'- 0" Speakon - Speakon | Monitor Cable   | 10        |
|              |                           |   |           |
|              |                           |   |           |
|              |                           |   |           |

<sup>\*\*\*</sup>Items shared between Butler Hall and Babka Theater

# **Audio Input/Output Locations**

| Location               | Mic Lines | Tie Lines | Speaker Lines | Ethernet | Video   | Intercom |
|------------------------|-----------|-----------|---------------|----------|---------|----------|
|                        |           |           |               |          |         |          |
| DSR Panel              | 1 - 12    | 9 - 12    | 1-4           | 1-6      | 1-2     | ABCD     |
| DSL Panel              | 13 - 24   | 13 - 20   | 5 - 8         | 7 – 10   | 44 – 47 | ABCD     |
| US Panel               | 25 – 28   | 21 - 24   | 9 - 12        | 11 – 14  | 3-7     | ABCD     |
| Orchestra Pit          | 29 - 40   | 25 - 28   | 13 - 16       | 15 - 18  | 8 - 9   | ABCD     |
| FOH 1                  | 41 - 44   | 29 - 30   | 17 - 18       | 25 – 26  | 14 – 15 | ABCD     |
| Grid                   | 45 - 48   | 39 - 40   | 27 - 28       | 35 - 36  | 24 - 25 | ABCD     |
| FOH 2                  | 49 - 50   | 31 - 32   | 19 - 20       | 27 – 28  | 16 – 17 | ABCD     |
| FOH 3                  | 51 – 52   | 33 - 34   | 21 - 22       | 29 – 30  | 18 – 19 | ABCD     |
| FOH 4 HL               | 53 - 54   | 35 - 36   | 23 - 24       | 31 – 32  | 20 – 21 | ABCD     |
| FOH 4 HR               | 55 - 56   | 37 - 38   | 25 - 26       | 33 – 34  | 22 – 23 | ABCD     |
| House Left - Vineyard  |           |           | 29            |          |         |          |
| House Right - Vineyard |           |           | 30            |          |         |          |
| Follow Spot Booth      |           | 45 - 46   |               |          | 38 - 39 | ABCDx3   |
| Backstage Corridor SL  |           | 43 - 44   |               |          | 36 - 37 | ABCD     |
| Backstage Corridor SR  |           | 41 - 42   |               |          | 34 – 35 | ABCD     |
| Stage Manager Panel SR |           |           |               |          | 40 - 43 | ABCD     |
| Balcony Face           |           |           |               | 37 – 42  | 28 – 29 |          |
| Balcony Rear           |           |           |               | 46       | 32 - 33 |          |
| Balcony HL             |           |           |               | 43       | 26 - 27 |          |
| Balcony HR             |           |           |               | 45       | 30 - 31 |          |
| Projector Slot         |           |           |               |          | 56 - 60 |          |
| Control Room - Center  |           | 1 - 8     |               | 19 – 24  | 19 – 24 | ABCD     |
| Control Room - HR      |           |           |               |          | 48 - 51 | ABCD     |
| Tech Table             |           |           |               |          | 52 – 55 | ABCD     |
| Band Storage           |           |           |               |          |         | ABCD     |
| Equipment Storage      |           |           |               |          |         | ABCD     |
| Pin Rail SR            |           |           |               |          |         | ABCD     |
| Dimmer Room            |           |           |               |          |         | ABCD     |
| Loading Bridge         |           |           |               |          |         | ABCD     |
| Scene Shop             |           |           |               |          |         | ABCD     |
| Costume Shop           |           |           |               |          |         | ABCD     |
| Pin Rail SR            |           |           |               |          |         | ABCD     |
| Pin Rail SR            |           |           |               |          |         | ABCD     |

# **Intercom/ Paging System**

# Components\*\*\*

| Type of Equipment     | Manufacturer | Model     | Notes                      | Inventory |
|-----------------------|--------------|-----------|----------------------------|-----------|
|                       |              |           |                            |           |
| Main Station          | Clear-Com    | MS704     | 1 main station is portable | 2         |
| Remote Station        | Clear-Com    | RM704     |                            | 2         |
| Wired Belt Pack       | Clear-Com    | RS601     |                            | 8         |
| Double Muff Headset   | Clear-Com    | CC-60     |                            | 2         |
| Single Muff Headset   | Clear-Com    | CC-95     |                            | 6         |
| Gooseneck Mic         | Clear-Com    | GN18      | For paging system          | 2         |
| Handset               | Clear-Com    | HS-6      |                            | 4         |
| Wireless Base Station | Clear-com    | HME DX210 |                            | 1         |
| Wireless Beltback     | Clear-Com    | BP210     |                            | 4         |
| Headset               | Clear-Com    | CC-15-MD4 |                            | 5         |

Wired system works with wireless system.

# Paging System\*\*\*

Integrated into the intercom system is the paging system. There is a monitor to each location, and each location has an independent volume control. The page mic is located stage right on the stage managers rack or in the control booth. The page mic will override the independent volume control in each room, but not the master switch.

# Paging / Program Locations\*\*\*

| Technical Production | Office Green Room       | Butler Control Booth   |
|----------------------|-------------------------|------------------------|
| Large Dressing Room  | Dimmer Room             | Corridor               |
| Small Dressing Room  | Instrument Storage      | Costume Shop           |
| Makeup Room          | Follow Spot Booth       | Black Box Control Room |
| Costume Shop         | Stage Equipment Storage | Black Box Dimmer Room  |
| Scene Shop           | Loading Dock            | Black Box Amp Room     |
|                      |                         |                        |

# **Assisted Listening System**

House management maintains control of ALD receivers and distributes them upon request.

| Type of Equipment | Manufacturer | Model      | Notes        | Main Hall<br>Inventory |
|-------------------|--------------|------------|--------------|------------------------|
|                   | _            |            |              |                        |
| Assisted Lister   | ning         |            |              |                        |
|                   | Listen       | LT-800-072 | Transmitter  | 1                      |
|                   | Listen       | LT-300-072 | Receiver***  | 35                     |
|                   | Listen       | LA-164     | Ear Piece*** | 35                     |
|                   | Listen       | LA-166     | Neck Loop*** | 9                      |

<sup>\*\*\*</sup> Items shared between Butler Hall and Babka Theater

#### **MISCELLANEOUS**

### **Pipe Organ**

Dobson Organ Pipe Builders, Lake City Iowa

- Installed 2020
- Mechanical Action
- 3,033 Pipes
- 40 visible pipes on the façade house left are functional made of an alloy of 85% tin with the remainder being lead and some trace elements like copper and antimony to harden the metal.
- Majority of remaining 2,963 pipes are made of similar tin-lead alloys or wood and are located behind the façade house left with the remaining pipes above the proscenium and behind a wall house right. All pipes are located on the audience side of the proscenium.
- Smallest pipe is half the size of a pencil and the largest pipe is 32' long and roughly 650#
- Interior circular stair House Left allows the organist passage through the organ from the third floor, reaching the console through a concealed door in the façade woodwork.
- Console Platform is stage left and is 10'-9" above stage deck.
- 31,000 labor hours to build, install and voice over 20 months.
- Total weight of 21 tons in addition to 30,000 pounds of added structural steel for the new catwalk over the proscenium.
- Total height from platform to top of organ chamber is 52'

#### **Pianos**

- 1 Steinway & Sons Concert Grand Model D 9'-0"
- 1 Steinway & Sons Grand Model S 5'-1"
- 1 Yamaha C3 Grand 6'-1"
- 1 Yamaha GC1 Grand 5'-3"
- 1 Yamaha U1-Silent Upright
- 1 Yamaha P-125 Keyboard

### Chairs / Music Stands\*\*\*

- 97 Wenger musician's chairs
- 50 Manhasset music stands
- 13 Music Stand lights

### Staging\*\*\*

- 8 4'x8' Staging Concepts Stage Decks (Black Deck Finish)
- 60 3'-6' Staging Concepts Stage Decks (Black Deck Finish)
- 15 "Pie" pieces (different sizes)
- 44 8" Legs
- 72 14" Legs
- 44 16" Legs
- 44 24" Legs
- 72 28" Legs
- (4 legs needed for each deck)

### Other\*\*\*

- 6 30" Wood Backless Stools (Black)
- 5 30" Wood Backless Stools (Natural)
- 4 30" x 96" Plastic Prop Tables (More available upon request)
- 21 2 Channel Cable Ramps 40" x 10"

#### **Dance Floor**

Rosco Dance Floor 7 Rolls, 63"x 50'-0" 36'-9" Deep x 50'-0" Wide

### Skirting for Staging\*\*\*

6 - 8" Tall x 8' Long

8 - 16" Tall x 8' Long

4 - 24" Tall x 8' Long

- 1 Clearsonic 5 Section Drum Shield 24" x 66"
- 2 Blizzard Atmosfear Tour HZ Hazer
- 1 20" Mirror ball with 3 RPM motor
- 2 Blizzard Showblind Strobe Lights

# **BACKSTAGE**

# **Dressing Rooms\*\*\***

- 2 Dressing Rooms with counters, mirrors, toilets, sinks and showers
- 1 Makeup room located between the dressing rooms equipped with counters, mirrors, outlets, sinks, and mirror lights

# Laundry\*\*\*

- 2- Jiffy Steamer J-4000
- 2 Iron
- 2 Ironing Board

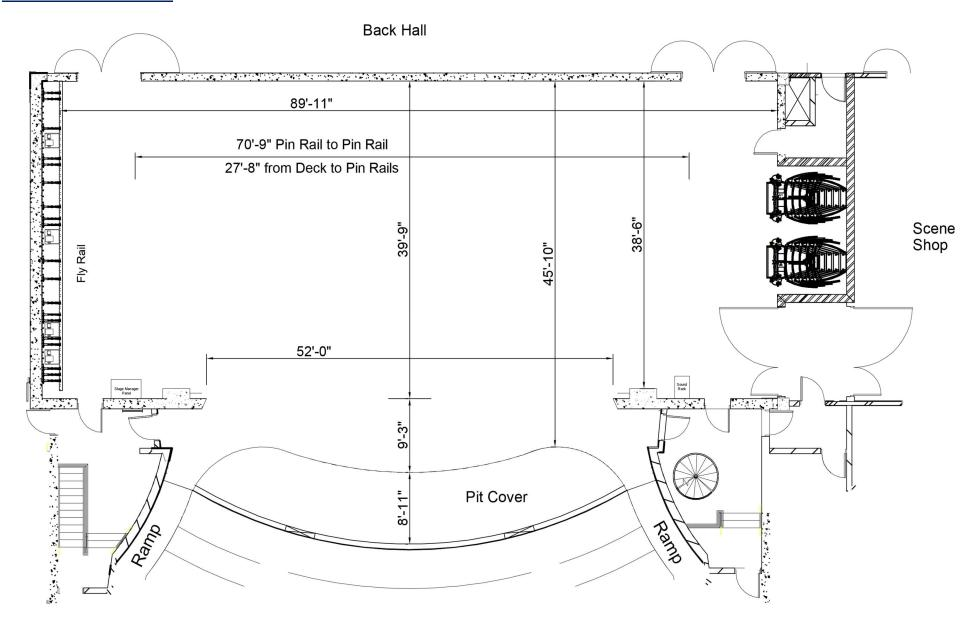
Washer and Dryer needs can be accommodated on campus with advance notice, No washer / dryer in Heritage Center

### **Green Room\*\*\***

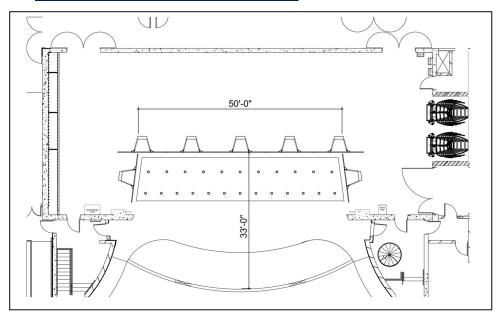
The Green Room is an open lounge located between the Babka Theatre and Butler Hall backstage.

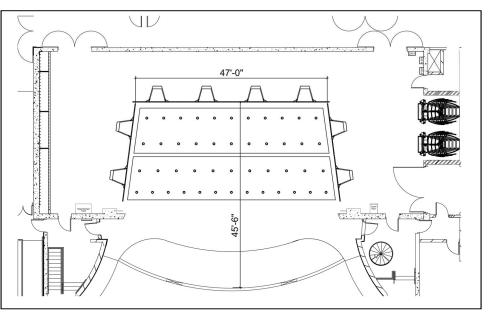
\*\*\* Items shared between Butler Hall and Babka Theater

# **STAGE DIMENSIONS**

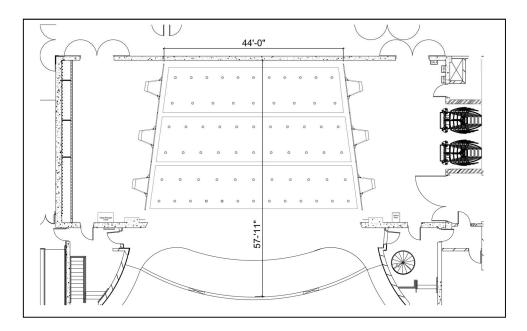


# **ORCHESTRA SHELL POSITIONS**



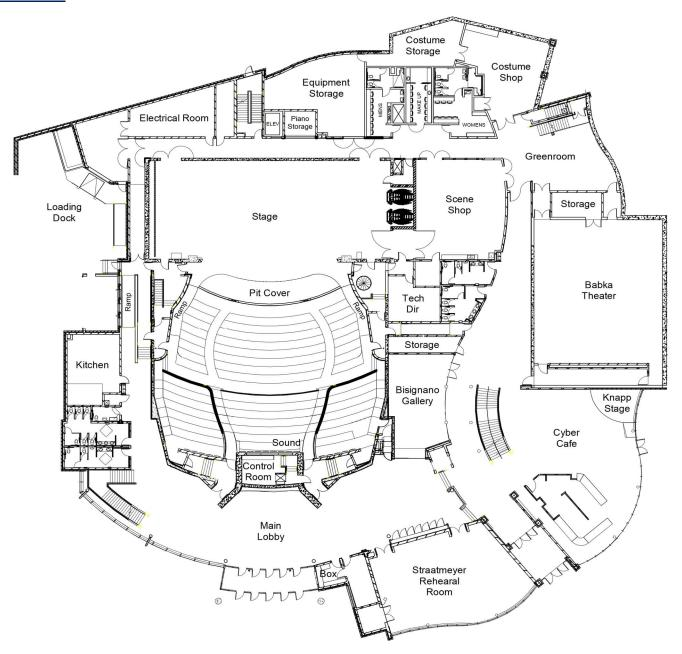


Position 1 Position 2

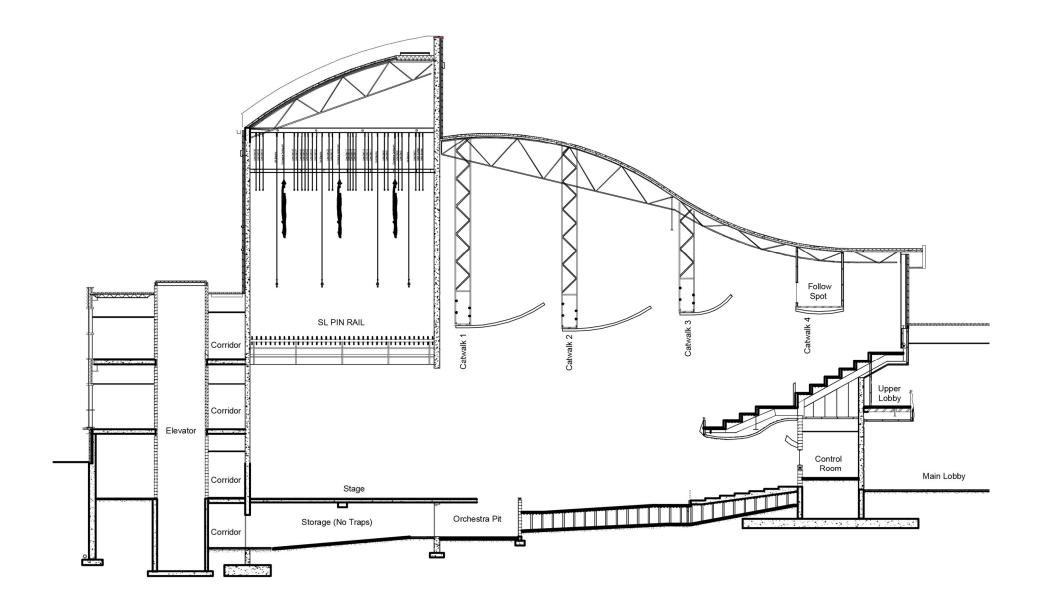


**Position 3** 

# **FIRST FLOOR LAYOUT**



# **CROSS SECTION**











# Hotels (in alphabetical order, no recommendation implied)

| Best Western Plus Dubuque Hotel & Conference Center 3100 Dodge St, Dubuque, IA | (563) 557-8000 |
|--|----------------|
| Country Inn & Suites By Carlson Dubuque, IA<br>1315 Associates Dr, Dubuque, IA | (563) 583-2500 |
| Days Inn Dubuque<br>1111 Dodge St, Dubuque, IA                                 | (563) 583-3297 |
| Grand Harbor Resort & Waterpark<br>350 Bell St, Dubuque, IA                    | (563) 690-4000 |
| Hampton Inn Dubuque<br>3434 Dodge St, Dubuque, IA                              | (563) 690-2005 |
| Hilton Garden Inn Dubuque Downtown<br>1801 Greyhound Park Rd, Dubuque, IA      | (563) 585-5200 |
| Holiday Inn Dubuque<br>450 Main Street<br>Dubuque, IA 52001                    | (563) 556-2000 |
| Hotel Julien Dubuque<br>200 Main St, Dubuque, IA                               | (563) 556-4200 |
| Redstone Inn & Suites<br>504 Bluff St, Dubuque, IA                             | (563) 582-1894 |
| Super 8 Dubuque/Galena Area<br>2730 Dodge St, Dubuque, IA                      | (563) 582-8898 |

# Medical (in alphabetical order, no recommendation implied)

| Finley Hospital4 Miles           | (563) 582-1881 |
|----------------------------------|----------------|
| 350 N Grandview Ave, Dubuque, IA |                |

<u>Mercy Hospital</u> - 1.3 Miles (563) 589-8000

250 Mercy Dr, Dubuque, IA

# Taxi (in alphabetical order, no recommendation implied)

| #1 Green Cab                        | (563) 495-4444 |
|-------------------------------------|----------------|
| A1 Taxi & Delivery Premier Services | (563) 582-1818 |
| A Classy Taxi                       | (563) 495-7222 |
| C M Cab Co                          | (563) 556-1303 |
| E & R Taxi                          | (563) 564-9938 |
| E-Z Taxi Service of Dubuque         | (563) 582-3999 |
| Starlight Mini Bus & Limousine      | (563) 552-2028 |
| Starlight Cab Co                    | (563) 556-6666 |

# **Laundry/Drycleaners**

| Courtesy Cleaners<br>535 Hill St, Dubuque, IA        | (563) 583-5332 |
|--|----------------|
| Courtesy Cleaners<br>3398 Kennedy Cir, Dubuque, IA   | (563) 583-3999 |
| Premier Linen & Uniform<br>461 W 9th St, Dubuque, IA | (563) 583-9153 |